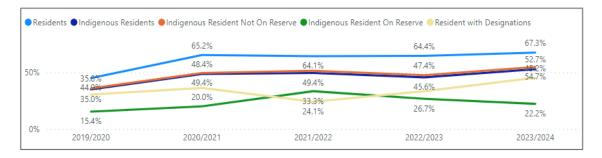
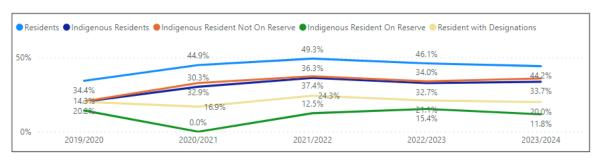
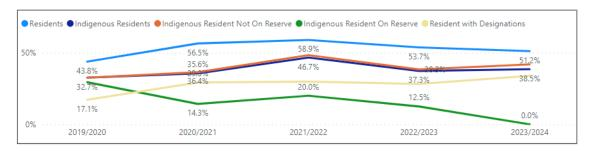
Kindergarten - Reading, Listening, and Viewing



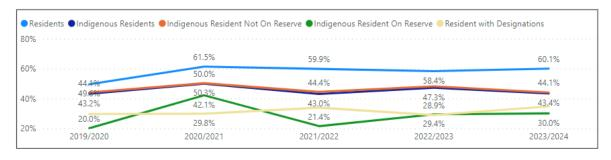
Grade 1 – Reading, Listening, and Viewing



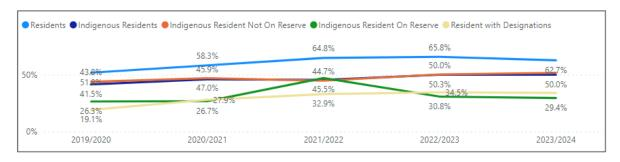
Grade 2 – Reading, Listening, and Viewing



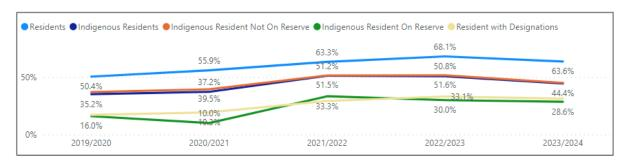
Grade 3 – Reading, Listening, and Viewing



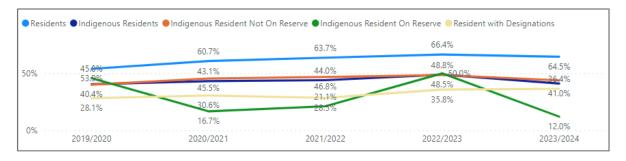
Grade 4 - Reading, Listening, and Viewing



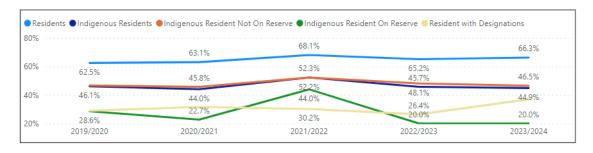
Grade 5 – Reading, Listening, and Viewing



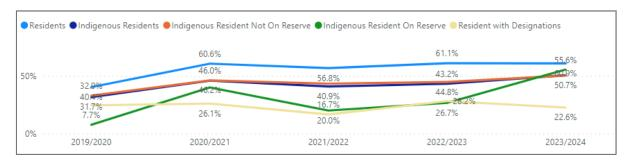
Grade 6 – Reading, Listening, and Viewing



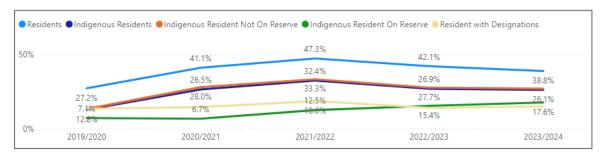
Grade 7 – Reading, Listening, and Viewing



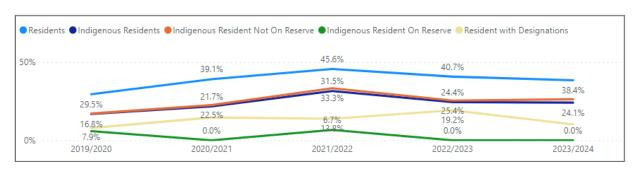
Kindergarten - Writing, Speaking, and Presenting



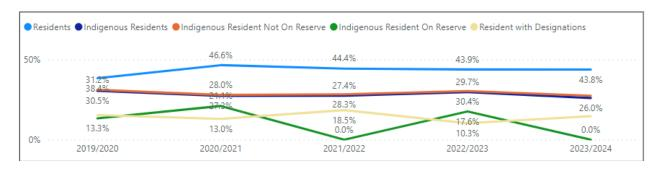
Grade 1 - Writing, Speaking, and Presenting



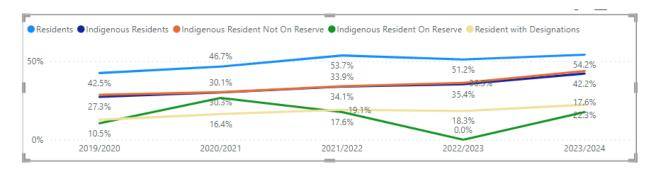
Grade 2 - Writing, Speaking, and Presenting



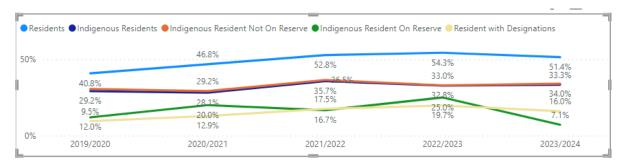
Grade 3 - Writing, Speaking, and Presenting



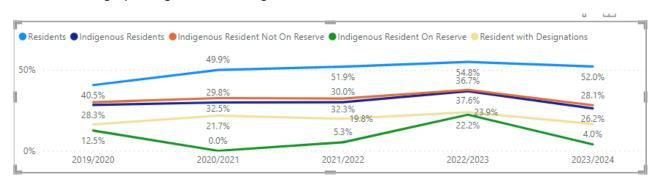
Grade 4 - Writing, Speaking, and Presenting



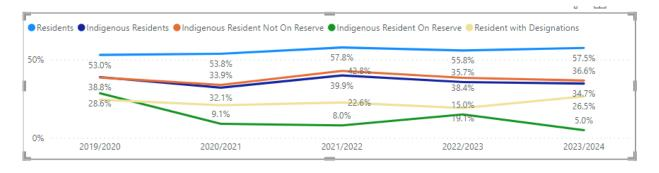
Grade 5 - Writing, Speaking, and Presenting

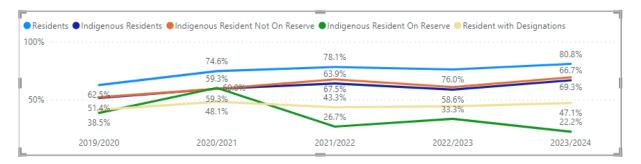


Grade 6 - Writing, Speaking, and Presenting

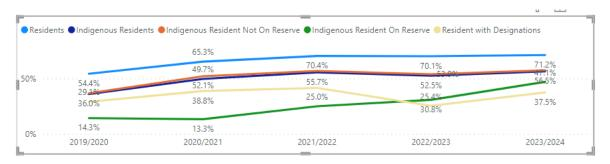


Grade 7 - Writing, Speaking, and Presenting

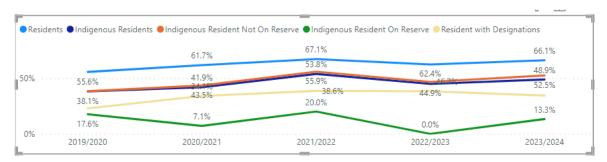




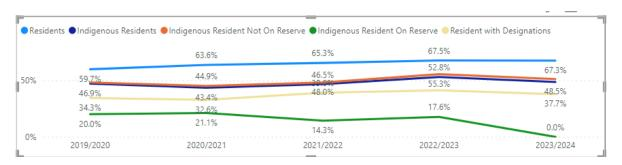
Grade 1 - Mathematics



Grade 2 - Mathematics



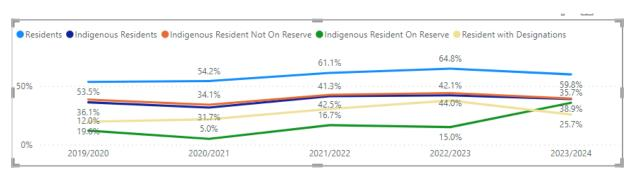
Grade 3 – Mathematics



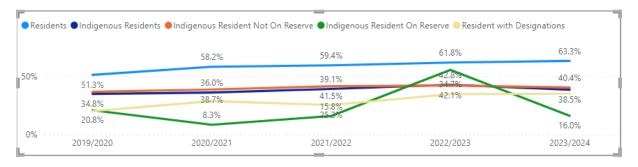
Grade 4 – Mathematics

		On Reserve Indigenous Resid		
	61.5%	64.1%	64.4%	66.1%
0%57.4%	42.6%	42,5%	45.5%	51.0%
44.4%	43.4%	32.9% 42.3%	46.1%	53.4% 40.8%
25. 4% 15.8%	26.7%	29.4%	35.2% 23.1%	17.6%
2019/2020	2020/2021	2021/2022	2022/2023	2023/2024

Grade 5 - Mathematics



Grade 6 - Mathematics



Grade 7 – Mathematics

